Electric valve



Solenoid valve 2 ways 2 positions, pilot poppet opereated, normally open.

Description

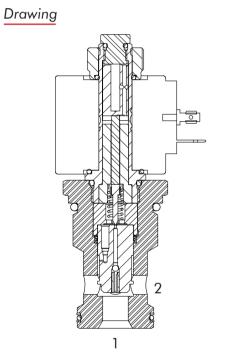
Electric cartridge valve on/off designed to hold the load or block flow at high pressure application where low leakage is request. **Operation mode**

COIL NOT POWERED: the valve allows flow in both directions. From 2 to 1 and from 1 to 2. COIL POWERED: the valve in close position block the flow from 2 to 1. **GENERAL DATA**

Weight without coil: 0,38 Kg (0,84 lbs).

Ambient temperature range: -30 C° a 60 C° with standard seals (NBR). Max. proof pressure: 420 bar (6.090 psi). Flow Max: 150 l/min (40 gpm).

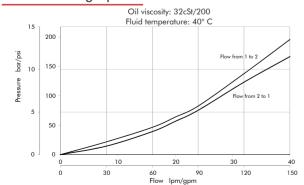
Cartridge materials: high strength steel, internal parts hardened and grinding.



Hydraulic symbol 2

1	

Performance graphs



www.eltfluid.com For general conditions and terms of use see page 002. This document is Elt Fluid property and therefore data or technical specification can not be reproduced. Eltfluid also reserves the right to make modifications in any case the above data.

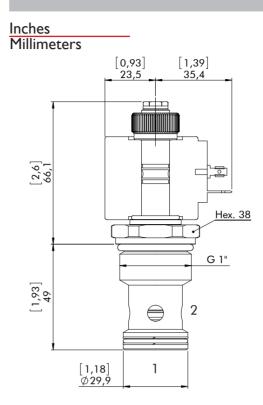
1.051.1



TECHNICAL DATA HYDRAULIC Max. working pressure: 350 bar (5.075 psi) Flow rate: min 5 l/min (1,3 gpm) max 150 l/min (40 gpm) Fluid: Mineral based oil Da 15cSt a 250 cSt Viscosity: 0,25 cc/min (5 drops/min) Leakage: P max. 350 bar (5.075 psi) O-ring NBR Back up ring PTFE Standard seals: GCZ1320 Cavity: 80 N/m Installation torque: 2 N/m Coil nut torque: NAS 8 ISO 4406 19/17/14 Filtration: From -20 to +80 C Fluid temperature range: Fatigue cycle life: 1.000.000 cycle at 350 bar Seal kit std.: K132N00 ELECTRIC Type of voltage: DC Insulation index: Nominal voltage: +/- 10 % Power at 20 C°: 22 W ED*: 100% with ambient temperature range -20 C° +40 C° Coil code: S30 (see page 4.001)

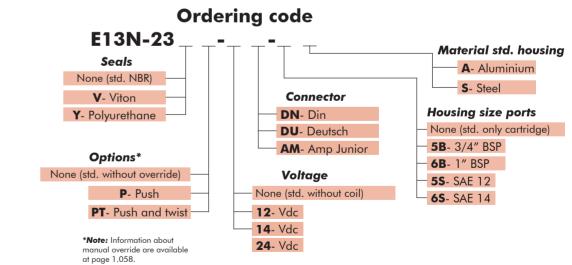
*Note: For temperature or special conditions contact our sales office.

Dimensions



STANDARD HOUSING	
Ordering code:	See page 5.008
Material*:	Aluminium/Steel Max working pressure for aluminum body: 210 bar Max working pressure for steel body: 350 bar

*Note: To correctly select the material, in relation to application, see page 001.



н

FE 0109 IR 00

E13N-23

