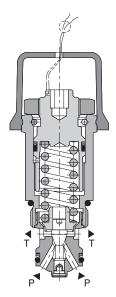


VPP2-04/S

M22 x1.5 • Q_{max} 40 l/min (11 GPM) • p_{max} 320 bar (4600 PSI)

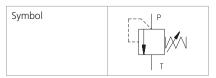


Technical Features

- > Excellent stability throughout flow range with rapid response to dynamic pressure changes
- > Low hysteresis, accurate pressure control and low pressure drop
- > Wide pressure range up to 320 bar
- > Hardened precision parts
- > Sharp-edged steel seats for dirt-tolerant performance
- > Leak-free closing, suitable for fast cycling with long life
- > Adjustable by allen key or hand screw
- > In the standard version, the valve is zinc-coated for 240 h protection acc. to ISO 9227

Functional Description

A poppet-type, direct-acting hydraulic relief valve in the form of a screw-in cartridge intended for use as a pressure limiting device for common hydraulic circuit protection. The spring acts on the poppet and presses it onto the valve seat. If the hydraulic pressure is below the pre-set value, the valve is closed. If the hydraulic force exceeds the pre-set value the valve opens and flow passes to the tank port until the system pressure falls below the spring pre-set value and the valve closes again.



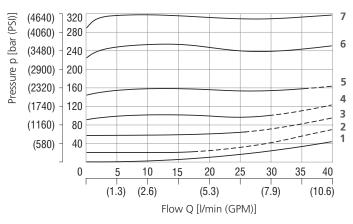
Technical Data

Valve size / Cartridge cavity		M22x1.5 / QG2
Max. flow	l/min (GPM)	40 (10.6)
Max. operating pressure	bar (PSI)	320 (4640)
Fluid temperature range (NBR)	°C (°F)	-30 +100 (-22 212)
Fluid temperature range (FPM)	°C (°F)	-20 +120 (-4 248)
Mass	kg (Ibs)	0.17 (0.37)

		Datasheet	Туре
General information		GI_0060	Products and operating conditions
Valve bodies	In-line mounted	SB_0018	SB-QG2*
	Sandwich mounted	SB-04(06)_0028	SB-*QG2*
Cavity details		SMT_0019	SMT-QG2*
Spare parts		SP_8010	SMT-B2*

Characteristics measured at $v = 32 \text{ mm}^2/\text{s}$ (156 SUS)

Relief pressure related to flow rate



	Pressure range
7	32
6	25
5	16
4	10
3	6
2	2
1	Min. pressure setting





