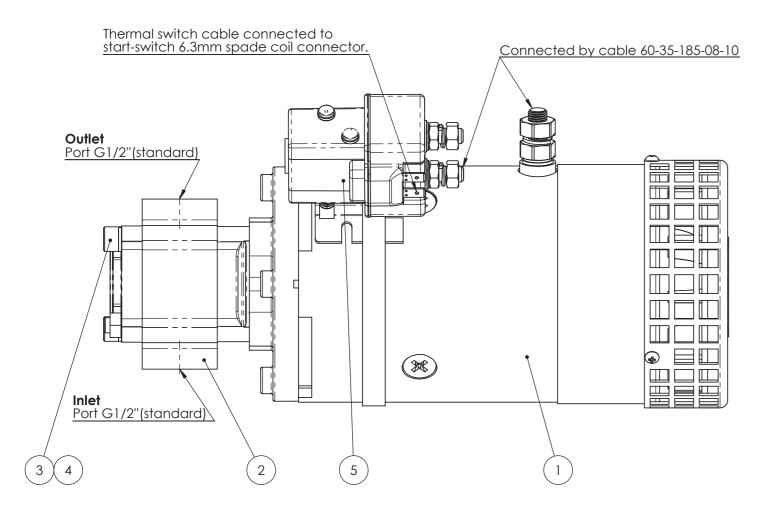
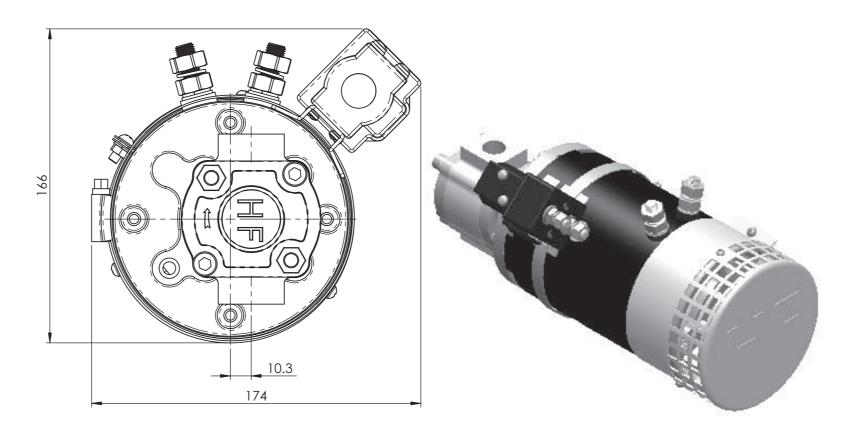


D





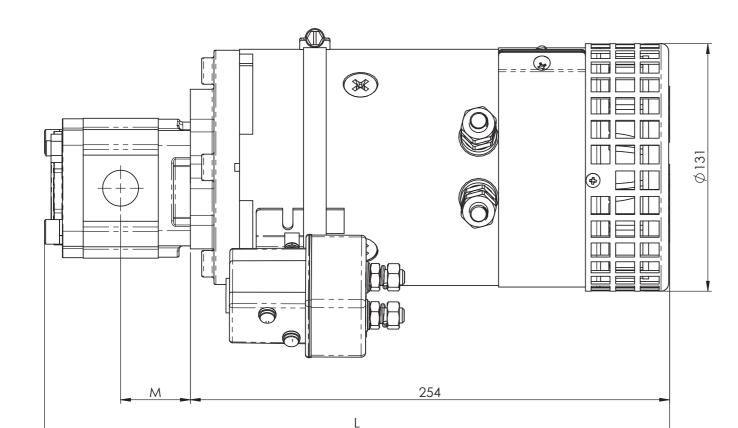
The DC motor is of \$2/\$3 duty, which can only be worked intermittently.

The dc motor and the solenoid valve should be activated simultaneously. It is forbidden to run the motor alone.

Check the oil level in the tank after the first start of the power unit and filling of the application.

Change the oil after the first 100 hours of using the power unit, then change the oil every 3000 hours.

Hydraulic Fluid: use only ISO 6743/4 (DIN 51519) mineral base fluids, new and filtered before use



Voltage	Pos.1 (motor) Part nr.	Pos.5 (Start Switch) Part nr.		
12V	1612	3712		
24V	1624	3724		

Pos.2 (Pump) part nr.	code	specification	flow at 180 bar (I/m)*		flow at 120 bar (I/m)*		Pos.3 (Screw)	1	M
part nr.			12V motor	24V motor	12V motor	24V motor	Part nr.	-	''
2017	1.7	pump 1.7ccm/rev	4.5	5.2	5.1	5.5	mc6s8x75	329	35.1
2022	2.2	pump 2.2ccm/rev	5.0	6.4	6.0	6.8	mc6s8x80	331	36.1
2026	2.6	pump 2.6ccm/rev	5.0	7.2	6.6	7.9	mc6s8x80	332	36.9
2032	3.2	pump 3.2ccm/rev	5.6	8.4	7.3	9.4	mc6s8x90	334	38.0
2043	4.3	pump 4.3ccm/rev		10.1		11.7	mc6s8x90	338	40.0
2050	5.0	pump 5.0ccm/rev		10.8		13	mc6s8x95	341	41.3
Other sizes available on request									

Pumps with other ports and body shapes available

Pumps with intergrated relief valve available

For alternative pump orientation, please refer to separate drawing

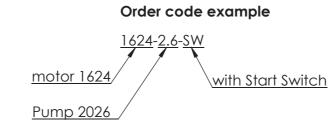
\* nominal performance, real values may differ in practical use.

## WARNING

This power unit does not contain devices which protects users from the effect of sudden loss of pressure in hydraulic cylinders.

It is responsibility of the user to ensure the conformity of the installation with the local safety and health regulations, including a safety risk assessment.

It is prohibited to utilise the machine in which this product has been integrated before the former has been certified as complying with the conditions of machines guideline.



NO.	Name	Part no.	DESCRIPTION	QTY.
1	Motor	See list	with thermal switch	1
2	Pump	See list		1
3	Screw	See list		2
4	Spring washer	8 DIN127B		2
5	Start Switch	See list	SW80	1
			First Angle 1	Projection

Drawing interpretation unless otherwise specified						First Angle Projection		
Tolerance : ISO 2768-	Drawn:	FF	Date	Title	3KW Motor-Pump Unit			
Surface finish:	Approved		20140912		SKVV MOIOI-PUII	וווט טווו		
All measures intends finished product	Scale 1:2	Format A2	Sheet 1 of 1	Number		Rev		

Note: HF uses a network of qualified suppliers to ensure availability. There might be minor dimensional and cosmetic differences between drawing and supplied products. Rev Change Date Sign No

V<sub>A2</sub> ∕ A3