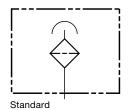
# **BF 3 Series**

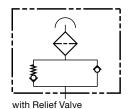


### **Specifications**

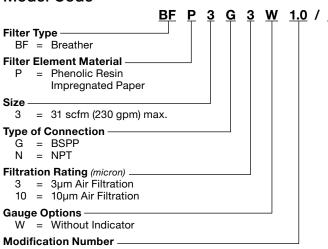
- Maximum flow rate 31 scfm / 230 gpm at 0.04 bar
- Epoxy coated steel cap
- Zinc-plated internals
- 3 or 10 micron
- Threaded connection
- Pressurized breather with relief valve (optional BF3 only)
- Phenolic resin impregnated filter element

## **Hydraulic Symbols**





**Model Code** 



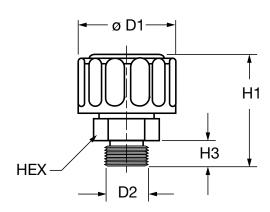
		G(BSPP)	Relief Pressure	N (NPT)	Relief Pressure
1.0	=	G 3/4	-	3/4 NPT	-
2.0	=	G 3/8	-	-	-
3.0	=	G 1/2	-	-	-
4.0	=	G 3/4	0.4 bar	3/4 NPT	0.4 bar
5.0	=	G 3/4	0.7 bar	3/4 NPT	0.7 bar
6.0	=	G 3/4	0.2 bar	3/4 NPT	0.2 bar

#### Supplementary Details -

(omit) = standard

RV = Relief Valve (for use on pressurized tanks)

### **Dimensions**



Size	ØD1	D2	H1	Н3	HEX
BF 31.0	2.99"	G 3/4"	3.11"	0.63"	1-7/16"
BF 32.0	2.99"	G 3/8"	2.83"	0.47"	7/8"
BF 33.0	2.99"	G 1/2"	2.99"	0.55"	1-1/16"
BF 34.0	2.99"	G 3/4"	3.11"	0.63"	1-7/16"
BF 35.0		G 3/8"			' ', ' '
BF 36.0	(76mm)	G 1/2"	(79mm)	(16mm)	(36mm)

Dimensions are for general information only, all critical dimensions should be verified by requesting a certified print. Dimensions are in inches/(mm)