BREATHERS

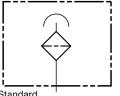
BF 30 Series

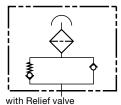


Specifications

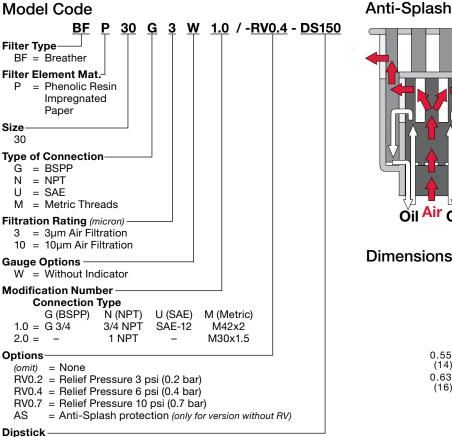
- Maximum flow rate 31 scfm / 230 gpm at 0.04 bar
- Durable synthetic material (PA6)
 - 3 or 10 micron
 - Buna N O-Ring
 - Threaded breather connection
- Optional dipstick (contact factory) •
- Optional customer logo (contact factory)
- Optional pressurized breather with relief valve
- Optional anti-splash device
- -22° to 212°F (-30° to 100°C)
- Phenolic resin impregnated filter element

Hydraulic Symbols

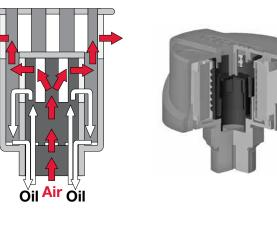




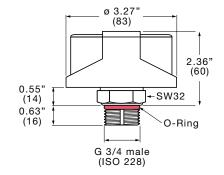
Standard



. DS# = Dipstick (Length follows DS in millimeters) minimum quantities apply



Dimensions



Dimensions are for general information only, all critical dimensions should be verified by requesting a certified print. Dimensions are in inches/(mm)

Note: Low temperature options available. All breathers are available with special options and materials. Please contact the factory.